

Biol. Memoirs, 29(1): 39-47, June, 2003

LOWER CAMBRIAN STROMATOLITES FROM THE UPPER PART OF TAL GROUP OF THE KORGAI SYNCLINE, HIMACHAL LESSER HIMALAYA

V.C. TEWARI¹ and V.K. MATHUR²

Wadia Institute of Himalayan Geology, Dehra Dun-248 001, Uttaranchal
 Geological Survey of India, Northern Region, Lucknow - 226 020

ABSTRACT

The paper provides detailed description of the Lower Cambrian stromatolite assemblage comprising *llicta talica, Collumnaefacta korgaiensis, Aldania birpica* and oncolites recorded from the Dhaulagiri Formation of the Tal Group in the Korgai Syncline, Himachal Lesser Himalaya. The age of the Tal Formation has also been discussed.

KEY-WORDS : Lower Cambrian, Stromatolite assemblage, Dhaulagiri Formation.

INTRODUCTION

The Blaini, Krol and Tal groups form a part of the major Terminal Proterozoic - Lower Cambriar, sedimentary basin in the Lesser Himalaya of India (Shankar et al., 1993). The Lower Cambrian microbial buildups are well developed at two stratigraphic levels of the Tal Group in the Lesser Himalaya. Cherty, phosphatic microbialites (stromatolites) and oncolites are found in the Chert Member of the Deo ka Tibba Formation, Tal Group in Mussoorie Syncline. However, non-cherty and non-phosphatic microbialites have been recorded from the Dhaulagiri Formation in the upper part of the Tal Group in Korgai and Mussoorie Syncline. Although these small bioherms (40 cm to 60 m) were recorded earlier from the Tal Group by Raha & Gururaj (1970), Sharma (1976), Patwardhan & Ahluwalia (1973, 1975), Ahluwalia (1980), Bhargava & Ahluwalia (1980) and Bhargava (1978). However, these buildups were compared with the Permian or Jurassic (Late Palaeozoic or Mesozoic) stromatolites since the age of the Tal Group was considered either Permian or Jurassic-Cretaceous (Ahluwalia, 1980; Bhargava & Ahluwalia, 1980; Patwardhan & Ahluwalia, 1973, 1975). The systematic study of stromatolites from the Chert Member of the Deo ka Tibba Formation, Tal Group was carried out by Tewari (1984 a,b, 1989, 1993) and a definite Lower Cambrian (Tommotian Stage) assemblage was discovered and identified. The assemblage includes : *Collumnaefacta vulgaris*, *Boxonia gracilis*, *Aldania mussoorica*, *Collenniella*, *Stratifera*, *Compactocollenia* and oncolites.

The younger microbialite buildup (Botomian Stage of Lower Cambrian) was discovered and identified from the Dhaulagiri Formation of the Tal Group in the Birpa-Bithad Ka Khala section of the Korgai Syncline (Figs. 1,2 and Table 1) in Himachal Pradesh (Tewari et al., 1988). These microbialite buildup include Collumnaefacta korgaiensis (Pl. 2b, 3a), Illicta talica (Pl. 1a,b, Fig. 3), Aldania birpica (Pl. 2a, 3b), macrooncolite (PI. 4a,b) and are being systematically described in the present text for the first time. The described stromatolites differ in their morphology and microstructure from the stromatolites recorded from Chert Member of the Deo ka Tibba Formation, Tal Group and represent an open sea tidalflat depositional environment, whereas former stromatolites suggest a restricted circulation or lagoonal/reducing environment (Tewari & Qureshy, 1985; Tewari, 1996, 2002).

GROUP	DHAULAGIRI FORMATION	:	White and grey cross-laminated quartzarenite interpurple siltstone	rbedded with	404 m
		QUARTZITE MEMBER	Grey Lower Cambrian (Lenian) stromatolitic (<i>llicta korgaiensis, Aldania birpica</i>) and oncolitic limeston purple, greenish-grey siltstone and quartzarenite	e interbedded with	ta 64 m
			White and grey felspathic quartzarenite		330 m
			Black shales interbedded with thin arenite layers y (Botomian) brachiopod fauna (Obolella sp., Lingula	-	rian 72 m
TAL			White and grey cross laminated quartzarentie inter	rbedded with shales	75 m
	KA FORMATION	CALCAREOUS MEMBER	Calcareous siltstone		15 m
		ARENACEOUS MEMBER	Grey siltstone		887 m
		ARGILLACEOUS MEMBER	Black shales		23 m
	DEO	CHERT PHOSPHORITE ME	MBER		NX
		KROL FORMATION	Upper Krol	FERMINAL PROTER	OZOIC

Table 1: Lithostratigraphy of Tal Group in Birpa-Bhitar Ka Khala Section (Korgai Syncline, Himachal Pradesh)

The Lower Cambrian age is in accordance with other fossil finds from the Tal Group (Kumar et al., 2000). Earlier studies of these microbialites by Tewari (1989, 1993, 1996), Tewari & Qureshy (1985), Tewari & Joshi (1993) have covered various biosedimentological aspects such as environment of deposition of microbial facies, phosphogenesis, microstructures and diagenesis of microbialites, petrography and scanning electron microscopy. The carbon and oxygen isotopic signatures have been recently published from the Tal Group stromatolitic phosphorite and carbonates (Tewari, 1991, 1996, 2001; Kumar & Tewari, 1995; Bhattacharya et al., 1996). All these studies have helped in firmly establishing the Terminal Proterozoic-Lower Cambrian event stratigraphy, biochemical and biosedimentological facies changes across the Precambrian-Cambrian boundary in the Lesser Himalaya and its global correlation.

SYSTEMATIC DESCRIPTION OF STROMATOLITES

Group : Ilicta Sidorov, 1960

Form :	<i>llicta talica</i> (Plate 1 a,b, Fig. 3)
Repository No. :	WIF/A-1320

Description :

Columns irregular, gently curved, wall present, intercolumnar projections present, small in size, diameter ranges from 1 to 3 cm, height up to 10 cm. *llicta talica* is characterised by grumous microstructure. Sparry carbonate are surrounded by fine grained dark carbonate (Plate 1b). The grumous microstructure is very distinctive and restricted to early Cambrian. The inter columnar spaces are filled with interaclasts (Plate 1a, b, Fig. 3).

The three dimensional reconstruction of the *llicta talica* is shown in the figure 3.

Remarks : *Ilicta talica* has multilaminated wall and inter columnar spaces are filled with intraclasts. The size is small, maximum height up to 10 cm. It is commonly distributed in the Lower Cambrian of Eastern Siberia.

> Group : Collumnaefacta Korolyuk, 1961

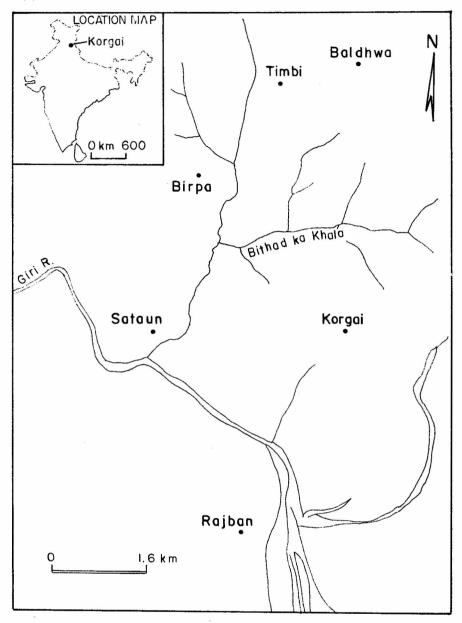


Fig. 1. Location map of the Birpa area, Korgai Syncline, Himachal Pradesh, Lesser Himalaya.

Biol. Memoirs, 29(1)

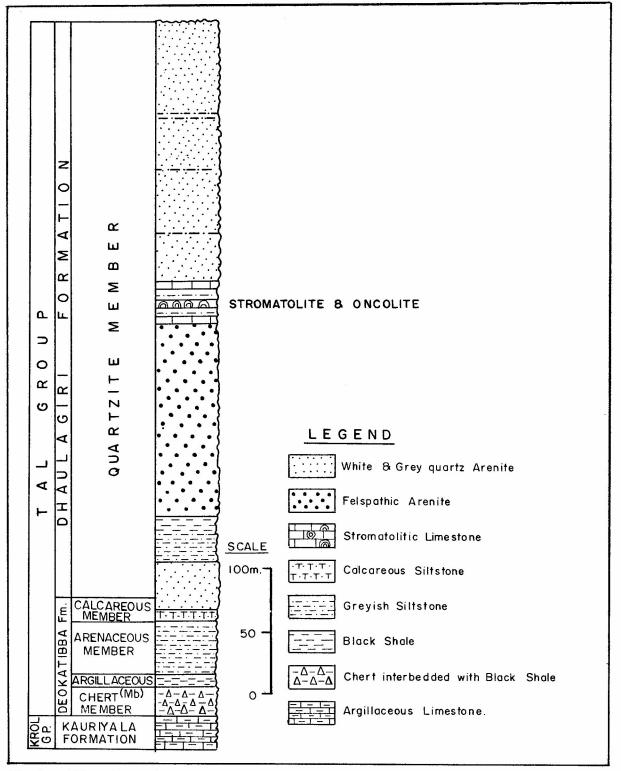
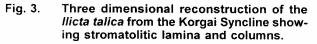


Fig. 2. Lithocolumn of the Tal Group along Birpa-Bhitar Ka Khala section, Korgai Syncline showing position of stromatolites and oncolites.





Form	: Collumnaefacta korgaiensis
	(Plate 1d, 2a)

Repository No.: WIF/A-1321

Description:

Columnar stromatolite with patchy wall, columns are straight, cylindrical, and branching in upper part. Height varies from 3-14 cm. Patchy and lenticular microstructure is characteristic features of this taxa which can be distinguished from *Collumnaefacta vulgaris* (banded microstructure with patchy wall). The laminae are made up of fine grained carbonate. Secondary silica veins are crisscrossing and diagenetic. Dark laminae are thin 0.01-0.2 mm and the irregular patches are elongated and lenticular (Plate 1d).

Remarks : *Collumnaefacta vulgaris* has been recorded from the Lower Tal Formation of the Mussoorie Syncline, India (Tewari, 1984, 1989). *C. korgaiensis* differs in microstructure and smaller in size in comparison to *C. vulgaris. Collumnaefacta* is widespread in the Vendian and Lower Cambrian of Russia.

Group	: Aldania Krylov, 1969		
Form	: Aldania birpica (Plate 1c, 2b)		
Repository No.: WIF/A-1322			

Description:

Passively branching stromatolite, subcylindrical columns, bridging occurs, columns widen in upper part. *Aldania* can be distinguished from *Jurusania* by absence of overhanging peaks. Patchy microstructure is characteristic of the *Aldania birpica*. (Plate 1c).

Description : Aldania is an unwalled form and do not show active branching. The size is small. Aldania mussoorica Tewari has been recorded from the Lower Tal Formation of the Mussoorie Syncline (Tewari, 1989). Adlania Krylov (type form) has been described from the Uppermost Precambrian (Vendian) of Yudoma Series, Siberia, Russia.

ONCOLITE (Plate 2c, 2d) (Macrooncolite)

Repository No. : WIF/A-1323

Description :

Oncolites are nodular unattached stromatolites (Plate 2c) and in thin section, they show concentric light (carbonate) and dark (microbial) laminae (Plate 2d). Their size ranges from 1 to 2 cm in the Upper Tal Formation of Korgai syncline. These oncolites were formed in intertidal environment with entrapment of detritus by an enveloping microbial mat.

CONCLUSIONS

The stromatolite assemblage comprising *llicta talica, Collumnaefacta korgaiensis, Aldania birpica* and oncolites, recorded earlier by Tewari *et al.,* (1988), has been described in detail for the first time from the Lower Cambrian (Botomian Stage) rocks of the Dhaulagiri Formation, Tal Group, Korgai Syncline, Himachal Pradesh.

This youngest stromatolite assemblage is found within the Quartzita Member of the Dhaulagiri Formation, Tal Group of the Lesser Himalaya. The new stromatolite taxa have been compared with Lower Cambrian assemblage of Siberia. This is quite significant in the sense that the age of the Quartzite Member (op. cit.) has been considered to be Botomian (Lower Cambrian) on the basis of the record of trilobites and brachiopods. The Aldania– Collumnaefacta –Ilicta type assemblage is geologi-

PLATE 1

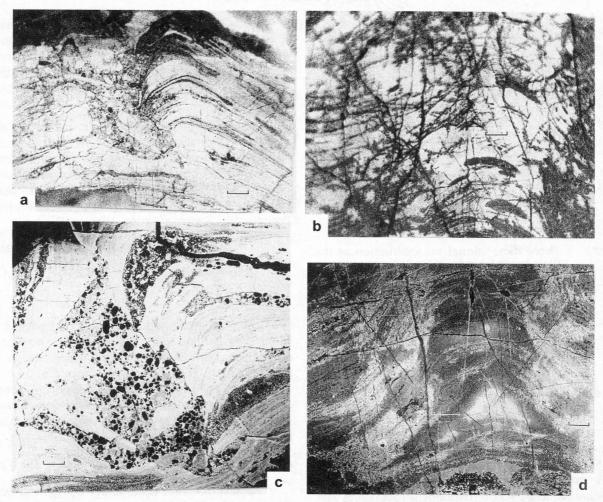
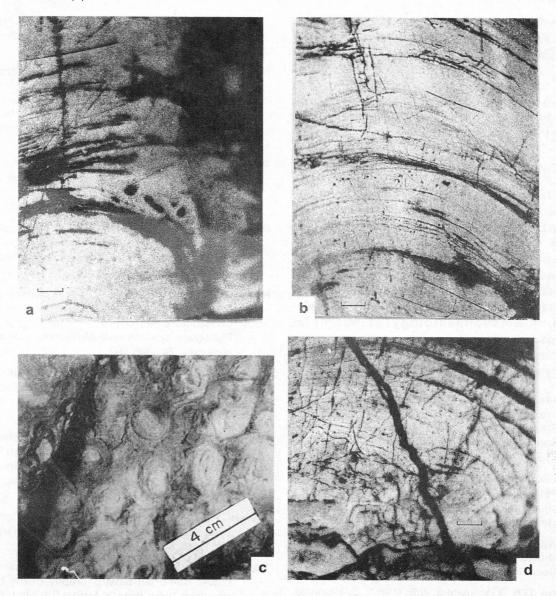


Plate 1a.	Photograph of a polished slab of the <i>llicta talica</i> showing column margins and lamination
	, pattern (scale bar = 1 cm.).

- Plate 1b. Photomicrograph of *llicta talica* showing grumous microstructure and oolites and intraclasts filled in intercolumnar and interlaminal spaces (scale bar = 100 mm).
- Plate 1c. Photomicrograph of *Aldania birpica* showing lenticular microstructure (scale bar = 80 mm).
- Plate 1d. Photomicrograph *Collumnaefacta korgaiensis* showing column structure, laminae, and patchy-banded microstructure (scale bar = 80 mm).



- Plate 2a. Photomicrograph *Collumnaefacta korgaiensis* showing patchy, banded and lenticular microstructures (bar = 80 mm).
- Plate 2b. Photomicrograph of *Aldania birpica* showing banded laminae and microstructure (scale bar = 80 mm).
- Plate 2c. Field photograph of oncolites in the upper part of Tal Group (stromatolitic limestone) showing well developed concentric laminae (scale bar = 4 cm).
- Plate 2d. Photomicrograph of a large oncolite showing cyanobacterial (dark) and carbonate (lighter) laminae (scale bar = 100 mm).

cally distributed in the Yudomian Formation and the Pestrotsvet Formation (Terminal Proterozoic to Lower Cambrian) of Russia. The Lower Cambrian stromatolites show typical grumous, patchy and lenticular microstructures in them and have appeared first time in the Tal Group of the Lesser Himalaya. These microstructures are very distinctive and restricted to the Lower Cambrian.

ACKNOWLEDGEMENTS

The authors are thankful to the Director, Wadia Institute of Himalayan Geology, Dehra Dun and Deputy Director General, Geological Survey of India, Northern Region, Lucknow for permission to publish the paper. Dr. G. Kumar is thanked for discussions and reviewing the paper. Mrs. Anita Chaudhary is thanked for typing the paper. This is a contribution to the I.G.C.P. Project 380 on Correlation and Biosedimentology of Microbial buildups.

REFERENCES

- Ahluwalia, A.D. (1980). Age of the Tal Phosphorite and the stratigraphic relevance of its fossils. Stratigraphy and correlation of Lesser Himalaya Formation. Hindustan Publishers, Delhi, p. 311-313.
- Ahluwalia, A.D. & Bhargava, O.N. (1989). Tabular and Tetrahedral petrographic classification of phosphrote: two alternatives. Memoir Geol. Society India, 13: 61-73.
- Bhargava, O.N. (1978). Organic remains and biogenic structures in the Tal Formation, H.P. Rec. Res. in Geology, 5: 154-160.
- Bhargava, O.N. & Ahluwalia, A.D. (1980). Stratigraphic distribution, palaeoenvironmental significance and economic minerals of the stromatolites in Himachal and a part of Garhwal a resume. Geol.
 Surv. India Misc. Publ., 44: 188-200.
- Bhattacharya, S.K., Jain, R.A., Mathur, V.K., Ahsan, A., Bodes, M.S., Kumar, G. & Shankar Ravi (1996). Stable carbon and oxygen isotopic changes and Rare Early Elements across Precambrian-Cambrian Boundary, Lesser Himalaya. Geol. Surv. India Spl. Publ., 21(1): 225-231.
- Kumar, B. & Tewari, V.C. (1995). Carbon and Oxygen

isotopes trends in late Precambrian-Cambrian carbonates from the Lesser Himalaya, India. Curr. Sci., 69: 929-931.

- Kumar, G., Shankar, R., Mathur, V.K. & Maithy, P.K. (2000). Maldeota section, Mussoorie syncline, Krol Belt, Lesser Himalaya, India : A candidate for global stratotype section and point for Terminal Proterozoic system. Geoscience Journal, 21: 1-10.
- Patwardhan, A.M. & Ahluwalia, A.D. (1973). A note on the origin of Mussoorie phosphorite in Lower Himalaya, India and its palaeogeographical implications. Min. Deposita (Berlin), 3: 379-387.
- Patwardhan, A.M. & Ahluwalia, A.D. (1975). More evidence in favour of the biochemical origin of the Mussoorie phosphorite, Kumaun Lower Himalaya, India. Min. Deposita (Berlin), 10: 261-265.
- Raha, P.K. & Gururaja, M.N. (1970). A note on occurrence of algal (stromatolitic) structures in the phospatic limestone of the Tal Formation of Mussoorie syncline near Mussoorie, U.P. Indian Minerals, 24: 396-399.
- Shankar Ravi, Kumar, G., Mathur, V.K. & Joshi, A. (1993). Stratigraphy of Blaini, Infra Krol, Krol, Tal succession Krol belt, Lesser Himalaya. Indian Jour. Pet. Geol., 2(2): 99-136.
- Sharma, K.K. (1976). On the occurrence of stromatolitic limestone, Lower Tal Formation of Pari Tibba, Mussoorie (Uttar Pradesh) and their palaeoecological significance. Chayanica Geologica, 2: 91-99.
- Tewari, V.C. (1984a). Discovery of Lower Cambrian strogatolite from Mussoorie Tal Phosphorite, India. Curr. Sci., 53(6): 319-321.
- Teiwari, V.C. (1984b). Stromatolites and Precambrian-Lower Cambrian biostratigraphy of the Lesser Himalaya, India. Proc. V. Indian Geophytological Conf., Lucknow, 1983 Spl. Pub., p. 71-97.
- Tewari, V.C. (1989). Upper Proterozoic-Lower Cambrian stromatolites and Indian Stratigraphy. Him. Geol., 13: 143-180.
- Tewari, V.C. (1991a). The carbon and oxygen isotope trend of the Deoban-Blaini-Krol-Tal microbial carbonates from the Lesser Himalaya India. Geoscience Jour., 12(1): 13-16.
- Tewari, V.C. (1993). Precambrian and Lower Cambrian stromatolites of the Lesser Himalaya India. Geophytology, 23(1): 19-39.

46

- Tewari, V.C. (1996). Controls of phosphorite formation superimposed on biological activity in the Lesser Himalaya, India. Geoscience Jour., XVI(2): 135-153.
- Tewari, V.C. (2001). Neoproterozoic glaciation in the Uttaranchal Lesser Himalaya and the global palaeoclimatic change. In: National symposium on Role of Earth Sciences in Integrated Development and Related Societal Issues. GSI Special Publication, 65(III): 49-56.
- Tewari, V.C. (2002). Lesser Himalayan stratigraphy, sedimentation and correlation from Uttaranchal to Arunachal. In: Aspects of Geology and Environment of the Himalaya. Gyanodaya Prakashan, Nainital, pp. 63-88.

- Tewari, V.C. & Joshi, M. (1993). Stromatolite microstructures : A new tool for biostratigraphic correlation from the Lesser Himalaya, India. Jour. Himalayan Geology, 4(2): 229-239.
- Tewari, V.C., Mathur, V.K. & Joshi, A. (1988). Discovery of Lower Cambrian (Lenian) stromatolites from Phulchatti Member (Tal Formation), Korgai Syncline, Lesser Himalaya, India. In: Indo-Soviet Symposium on Stromatolites and Stromatolitic Deposits. Wadia Institute of Himalayan Geology, Dehra Dun, p. 29-30.
- Tewari, V.C. & Qureshy, M.F. (1985). Algal structures from the Upper Krol-Lower Tal Formations of Garhwal and Mussoorie Syncline and their palaeoenvironmental significance. Jour. Geol. Soc. India, 26: 111-117.